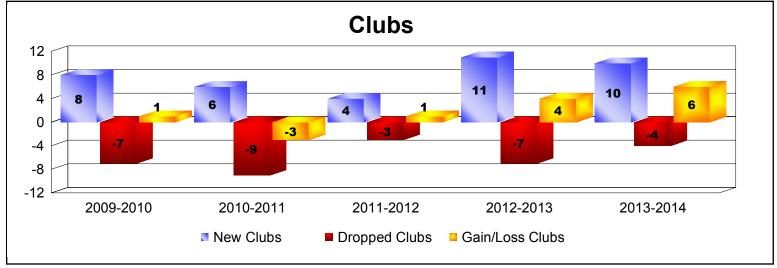
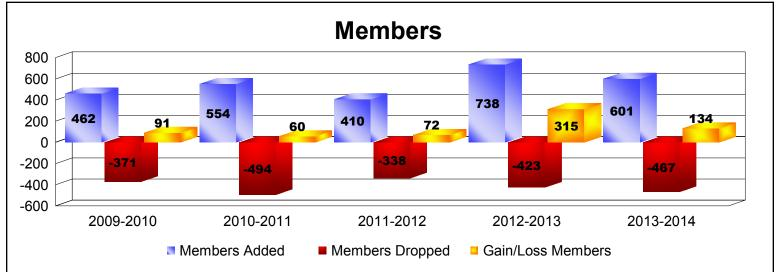
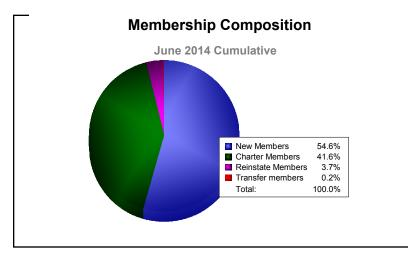
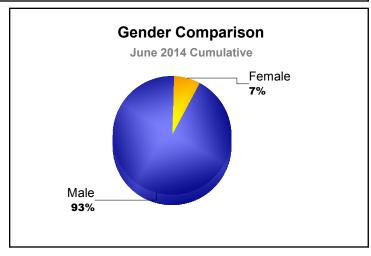
District 324A4 As of June 2014 Cumulative

Year	New Clubs	Dropped Clubs	Gain/ Loss Clubs	New Members	Charter Members	Reinstate Members	Transfer Members	Total Member Added	Total Members Dropped	Gain/ Loss Members
2009-2010	8	-7	1	277	177	6	2	462	-371	91
2010-2011	6	-9	-3	386	139	27	2	554	-494	60
2011-2012	4	-3	1	198	125	66	21	410	-338	72
2012-2013	11	-7	4	482	232	21	3	738	-423	315
2013-2014	10	-4	6	328	250	22	1	601	-467	134
Average	8	-6	2	334	185	28	6	553	-419	134









MBR0065 Page 1 of 1 9/2/2014 12:30:58PM